
**Chara Wall-Recessed** 

Color Temperature: 3000 K Type of optics: C 8° Narrow beam 06CH2A139A5XS

Colour: sandblasted stainless steel AISI

16L




# **General Features**

Description: recessed LED product
Insulation class: class III
Rated voltage: 24Vdc
Protection Grade: IP67
Impact protection: IK10
Power Factor: > 0.9
Ambient temperature Ta: -30°C +50°C
Weight: 0,4 kg
Driver: to be ordered separately
Marks and Certifications: CE







# Performance Data\*

Source flux:	245 lm
Source power:	2 W
Source efficiency:	123 lm/W
Device flux:	190 lm
Device power:	2 W
Appliance efficiency:	95 lm/W

**Chara Wall-Recessed** 

Color Temperature: 3000 K Type of optics: C 8° Narrow beam 06CH2A139A5XS

Colour: sandblasted stainless steel AISI

16L

### **Optical System**

Source: LED

Color Temperature: 3000 K

Color Rendering Index (CRI): ≥ 80

Chromatic consistency (SDCM): ≤ 3

Type of optics: C 8° Narrow beam

Optical group life: >50.000h @Ta25°C L80B10

Photobiological safety class: EXEMPT GROUP

#### **Normative References**

EN60598-1/EN60598-2-1/EN62471/EN61547

### Installation and maintenance

Installation: ceiling, walk over, wall-recessed

Fixing: recessed housing

Wiring: pre-wired product with M8x1 screw connector; cable length of 1  $\mbox{m}$ 

Flow adjustment	On request
DALLcontrol	X

### Materials

Body: micro-shot peened stainless steel AISI 316L with sanded finish

Screen: tempered flat glass

Lenses: high-transparency PMMA

Seals: anti-age silicone

Screws: stainless steel AISI 304

Finish: AISI 361L stainless steel frame with sandblasted and shoot peened finish

### Colors

sandblasted stainless steel AISI 316L

Code: **06CH2A139A5XS** 



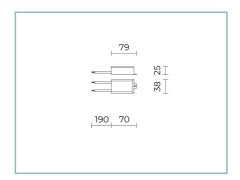
Chara Wall-Recessed

Color Temperature: 3000 K Type of optics: C 8° Narrow beam 06CH2A139A5XS

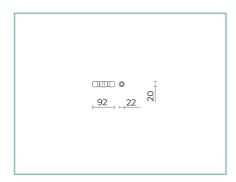
Colour: sandblasted stainless steel AISI

16L

# Complements



\$\frac{1}{2}\$
\$\frac{1}{2}\$
\$\frac{1}{2}\$
\$\frac{1}{2}\$
\$\frac{300 \pm 20}{2}\$
\$\frac{1}{2}\$
\$\frac{300 \pm 20}{2}\$
\$\frac{1}{2}\$
\$\frac{1}{2}\$
\$\frac{300 \pm 20}{2}\$
\$\frac{1}{2}\$
\$\f

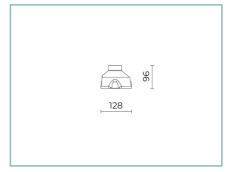


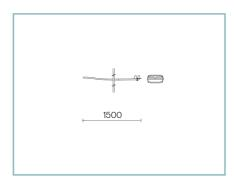
06CH903X0

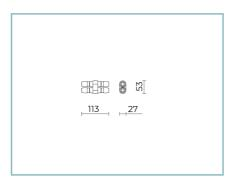
B147 Driver 10W-24V IP67 06CH904X0

B148 Driver 60W-24V IP67 06KS918C0

B137 2 - way connector IP68







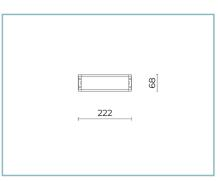
06CH901B0

B130 Walk over and wall recessed housing made of polypropylene. Colour: black RAL9005. 06CH906X0

B198 Kit in/out cable 1,5 m 24 V with junction box

06KS909C0

B89 Connector 4 way IP68



06LL914AB0

DALI driver 150W-24V IP67

**Chara Wall-Recessed** 

Color Temperature: 3000 K Type of optics: C 8° Narrow beam 06CH2A139A5XS

Colour: sandblasted stainless steel AISI

16L

### NOTES

### \*Performance data

The values indicated in this data sheet are nominal values with a tolerance of  $\pm$ 7%.

Source flux and source efficiency data refer to the LED module without optics; in case you are interested in the performance of the LED module complete with optical system, you must multiply the data reported by the factor 0.9.

## General Data

The characteristics of the product listed may be subject to change and must be confirmed when ordering. In order to promote constant updating of its products, Cariboni Group reserves the right to make changes without prior notice.

