
**Cube Wall-Mounted** 

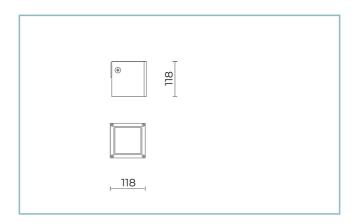
Size: small Color Temperature: 4000 K Type of optics: D 40° Wide beam 06LC1A4405A

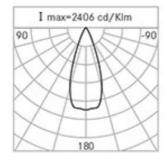
Colour: Grey RAL9006



## **General Features**

Description: ceiling/Ground-mounted product Insulation class: class I Rated voltage: 230 V 50 Hz Protection Grade: IP65 Impact protection: IK06 Power Factor: > 0.90 Ambient temperature Ta: -30°C +50°C Weight: 1.50 kg Driver: included Marks and Certifications: CE





H (m)	Ø (m)	Em(lux)
5	3,54	26
4	2,84	41
3	2,13	72
2	1,41	161
1	0,71	642

# Performance Data\*

150.0	F00 A
LED Current:	500 mA
Source flux:	695 lm
Source power:	6 W
Source efficiency:	116 lm/W
Device flux:	500 lm
Device power:	7 W
Appliance efficiency:	71 lm/W

**Product Sheet** 

Rev. 24/07/2024

Cube Wall-Mounted

Size: small Color Temperature: 4000 K Type of optics: D 40° Wide beam 06LC1A4405A

Colour: Grey RAL9006

## **Optical System**

Source: 4 LEDs

Color Temperature: 4000 K

Color Rendering Index (CRI): ≥ 80

Chromatic consistency (SDCM):  $\leq 3$ 

Type of optics: D 40° Wide beam

Optical group life: >60.000h @Ta25°C L80B10

# **Normative References**

EN60598-1 / EN60598-2-1 / EN62471

## Installation and maintenance

Installation: wall / ground

Tilt: angular adjustment (with junction accessory kit)

Fixing: screw anchors

Ø power cable: 8 ÷ 13 mm

Cable gland: M20

Disconnector: automatic

#### **Materials**

Body: die-cast aluminium alloy UNI EN AB 47100 (copper content < 1%)

Screen: tempered flat glass

Lenses: PMMA

Seals: extruded anti-age silicone

Screws: stainless steel AISI 304

Finish: phospho-chromatation treated and polyester powder-coated in 16 phases to increase weather resistance

### Colors

Grey RAL9006

Code: **06LC1A4405A** 



Product Sheet

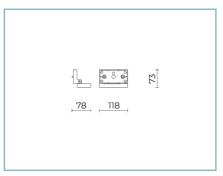
Rev. 24/07/2024

Cube Wall-Mounted

Size: small Color Temperature: 4000 K Type of optics: D 40° Wide beam 06LC1A4405A

Colour: Grey RAL9006

#### Complements



## 06LC1901A

Articulated joint for CUBE SMALL for wall mounting. Colour: grey RAL9006.

#### NOTES

#### \*Performance data

The values indicated in this data sheet are nominal values with a tolerance of +/-7%.

Source flux and source efficiency data refer to the LED module without optics; in case you are interested in the performance of the LED module complete with optical system, you must multiply the data reported by the factor 0.9.

#### General Data

The characteristics of the product listed may be subject to change and must be confirmed when ordering. In order to promote constant updating of its products, Cariboni Group reserves the right to make changes without prior notice.

