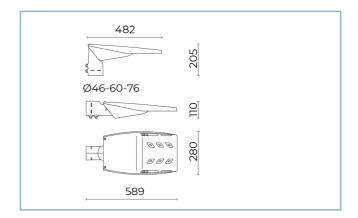


General Features

Description: LED street fixture
Insulation class: class II
Rated voltage: 220-240 V 50/60 Hz
Protection Grade: IP66
Impact protection: IK08
Surge protection device: integrated 10kV-10kA, Type 3, equipped with LED signaling and thermofusible for disconnection at the end of life; impulse withstand CL II 10kV DM
Power Factor: > 0.9
Ambient temperature Ta: -30°C +50°C
Weight: 6.50 kg
Max exposed surface: 0,13 m ²
Lateral exposed surface: 0,036 m ²
Common mode surge protection: 10 kV
Overvoltage protection differential mode: 10 kV
Driver: included
Driver lifetime: >100.000h @Ta25°C
Marks and Certifications: ENEC / CE



1 max= 629 cd/Klm -90 90 90 90 90 90 90 90 90 90 90 90

Performance Data*

Source flux:	5640 lm
Source power:	30.5 W
Source efficiency:	185 lm/W
Device flux:	4850 lm
Device power:	34 W
Appliance efficiency:	143 lm/W
Glare Index Category:	D5



Kairos Pole System Size: small Color Temperature: 3000 K Type of optics: LT-64 Asymmetric beam with backlight

Optical System

Source: LED R1	
Color Temperature: 3000 K	
Color Rendering Index (CRI): ≥ 70	
Chromatic consistency (SDCM): ≤ 3	
Type of optics: LT-64 Asymmetric beam with backlight	
Optical group life: >100.000h @Ta25°C L90B10	
Photobiological safety class: EXEMPT GROUP	
ULOR: 0%	
DLOR: 100%	
Light intensity category: G*4	
BUG rating: B1-U0-G1	
Normative References	
EN60598-1 /EN60598-2-1 / EN62471 / EN61547	
Installation and maintenance	
Installation: side pole / arm	
Pole diameter: Ø 46 - 60 - 76 mm	
Tilt: post top 0 +20° (step 5°); arm 0 -20° (step 5°)	
Fixing: 2 x AISI 304 stainless steel securing bolts	
Ø power cable: 10 ÷ 14 mm	
Cable Gland: PG16	
Replaceable wiring plate: removable by unlocking grubscrews	

Replaceable optical unit: each LED module is replaceable

Power supply compartment: independent from the optical group

Flow adjustment	On request
Virtual Midnight Teaching	X
Arrangement for Zhaga connector (Book 18)	Х
Constant flow output (CLO)	Х
Adjusting 1-10V	Х
DALI control	Х
Mains voltage variation	Х
Power line telemanagement (PLC)	Х
Wireless remote management	Х
Provision for motion/light sensors	Х

Materials

Body: die-cast aluminium alloy UNI EN AB 47100 (copper content < 1%)

Screen: tempered flat glass 4 mm

Lenses: high-transparency PMMA

Fixing system: die-cast aluminium alloy UNI EN AB 47100 (copper content < 1%)

Seals: expanded anti-age silicone foam

Screws: stainless steel AISI 304

Wiring plate: zinc-plated steel

Finish: phospho-chromatation treated and polyester

powder-coated in 16 phases to increase weather resistance

Colors

Grey RAL9006

Code: 01KR1B266925AHM4

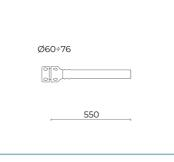


Kairos Pole System Size: small Color Temperature: 3000 K Type of optics: LT-64 Asymmetric beam with backlight

Complements

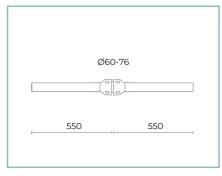


Wall-mounted plate with a 90° inclination for fixtures with Ø 60 mm fastening part. Colour: grey RAL9006.



01AK921A0

B1 Single tubular arm Ø 60 mm for poles Ø 60-76 mm. L=550 mm. Colour: grey RAL9006.



01AK922A0

B2 Double tubular arm Ø 60 mm for poles Ø 60-76 mm. L=550 mm. Colour: grey RAL9006.



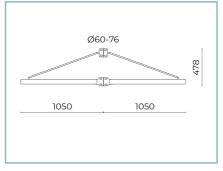
01AK951A0

B1-P Tubular wall-mounted arm Ø 60 mm. L=550 mm. Colour: grey RAL9006.



01AK969A0

B74 Single tubular arm Ø 60 mm with tensioning rod for poles Ø 60-76 mm. L=1050 mm (pole center-fitting center). Colour: grey RAL9006.



01AK968A0

B59 Double tubular arm Ø 60 mm with tensioning rod for poles Ø 60-76 mm. L=1050 mm (pole center-fitting center). Colour: grey RAL9006.

NOTES

*Performance data

The values indicated in this data sheet are nominal values with a tolerance of +/-7%.

Source flux and source efficiency data refer to the LED module without optics; in case you are interested in the performance of the LED module complete with optical system, you must multiply the data reported by the factor 0.9.

General Data

The characteristics of the product listed may be subject to change and must be confirmed when ordering. In order to promote constant updating of its products, Cariboni Group reserves the right to make changes without prior notice.

