

General Features

Description: LED fitting for lighting façades, paths

and urban spaces Insulation class: class II

Rated voltage: 220-240 V 50/60 Hz

Protection Grade: IP66

Impact protection: IK09

Surge protection device: integrated 10kV-10kA

Power Factor: > 0.95

Ambient temperature Ta: -30°C +50°C

Weight: 6 kg

Max exposed surface: 0.119 m²

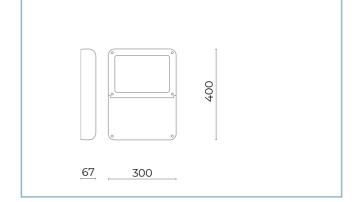
Lateral exposed surface: 0.026 m²

Common mode surge protection: 10 kV

Overvoltage protection differential mode: 10 kV

Driver: included

Marks and Certifications: ENEC / ENEC+ / CE





H (m)	Ø (m)	Em (lux)
1	0.8	1034
2	1.5	258
3	2.5	115
4	3.3	65
5	4.2	41

Performance Data*

LED Current:	500 mA
Source flux:	4930 lm
Source power:	33 W
Source efficiency:	149 lm/W
Device flux:	3650 lm
Device power:	37 W
Appliance efficiency:	98 lm/W
Glare Index Category:	D6



Optical System

Source: LED L6	

Color Temperature: 4000 K

Color Rendering Index (CRI): ≥ 80

Chromatic consistency (SDCM): ≤ 3 Type of optics: W-W Wall washer

Optical group life: >100.000h @ Ta 25°C L90B10

Photobiological safety class: EXEMPT GROUP

ULOR: 0%

DLOR: 100%

Light intensity category: G*6

BUG rating: B2-U0-G0

Normative References

EN60598-1 / EN60598-2-5 / EN62471 / EN61547

Installation and maintenance

Installation: wall, ceiling, ground, pole side

Tilt: (wall, ground) with adjustable joint can be tilted from -90° to +90° and rotated from -15° to +15°; the pointing and locking system is continuously adjustable; (pole side) with adjustable joint can be tilted from -70° to +90° and rotated by 0° / 180°; the pointing and locking system is continuously adjustable.

Ø power cable: 10 ÷ 14 mm

Cable Gland: PG16

Power supply compartment: independent from the optical group

Flow adjustment	Standard	
DALI control	Х	

Materials

Body: die-cast aluminium alloy UNI EN AB 47100 (copper content < 1%)

Screen: tempered flat glass 4 mm

Lenses: high-transparency PMMA

Seals: anti-age silicone

Screws: stainless steel AISI 304

Finish: phospho-chromatation treated and polyester powder-coated in 16 phases to increase weather resistance

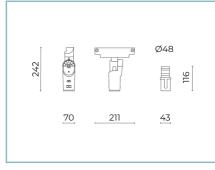
Colors

Sablé 100 Noir

Code: 06LN2C4500C2CHL



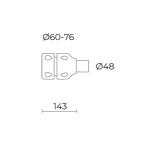
Complements



06LN908C0

B232 Adjustable joint

for arms and poles Ø60mm. Colour: Sablè 100 Noir.



06AK903C0

L3 Joint kit

single for Ø 60-76 mm poles. Colour: Sablé 100 Noir.

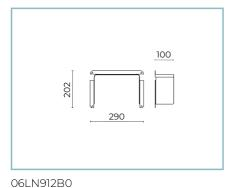
Ø60-76
Ø48
,

06AK904C0

L4 Joint kit double for Ø 60-76 mm poles. Colour: Sablé 100 Noir.

Ø102	
225	

Ø102	
292	



06AK916C0

B139 Single ring Ø102mm. Colour: Sablè 100 Noir.

06AK917C0

B140 Double ring for pole Ø102mm. Colour: Sablè 100 Noir.



B240 Lightshade visor kit. Levante 2.0 small. Colour: black RAL9005.

Ø60-76
,,

06AK921C0

B1 Single arm

Ø 60 mm for poles Ø 60-76 mm. L=550 mm. Colour: Sablé 100 Noir.

		Ø60-76		
ı	550		550	1

06AK922C0

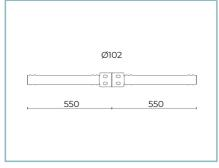
B2 Double arm Ø 60 mm for poles Ø 60-76 mm. L=550 mm. Colour: Sablé 100 Noir.

Ø102		
	Ø102	
550		
	I	

06AK907C0

B155 Single arm for poles Ø 102 mm. L=550 mm. Colour: Sablé 100 Noir.





06AK909C0

B157 Double arm for poles Ø 102 mm. L=550 mm. Colour: Sablé 100 Noir.

NOTES

*Performance data

The values indicated in this data sheet are nominal values with a tolerance of +/-7%.

Source flux and source efficiency data refer to the LED module without optics; in case you are interested in the performance of the LED module complete with optical system, you must multiply the data reported by the factor 0.9.

General Data

The characteristics of the product listed may be subject to change and must be confirmed when ordering. In order to promote constant updating of its products, Cariboni Group reserves the right to make changes without prior notice.

