Colour: Sablé 100 Noir

Size: medium Color Temperature: 3000 K Type of optics: W-W Wall washer



# **General Features**

Description: LED fitting for lighting façades, paths and urban spaces

Insulation class: class II

Rated voltage: 220-240 V 50/60 Hz

Protection Grade: IP66

Impact protection: IK09

Surge protection device: integrated 10kV-10kA

Power Factor: > 0.95

Ambient temperature Ta: -30°C +50°C

Weight: 9 kg

Max exposed surface: 0.155 m<sup>2</sup>

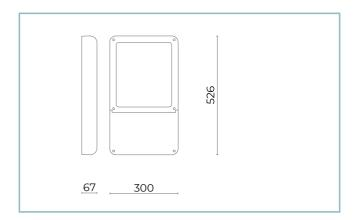
Lateral exposed surface: 0.034 m<sup>2</sup>

Common mode surge protection: 10 kV

Overvoltage protection differential mode: 10 kV

Driver: included

Marks and Certifications: ENEC / ENEC+ / CE





| H (m) | Ø (m) | Em (lux) |
|-------|-------|----------|
| 1     | 0.8   | 1034     |
| 2     | 1.5   | 258      |
| 3     | 2.5   | 115      |
| 4     | 3.3   | 65       |
| 5     | 4.2   | 41       |

# Performance Data\*

| LED Current:          | 800 mA   |
|-----------------------|----------|
| Source flux:          | 13615 lm |
| Source power:         | 111.5 W  |
| Source efficiency:    | 122 lm/W |
| Device flux:          | 10075 lm |
| Device power:         | 119 W    |
| Appliance efficiency: | 84 lm/W  |
| Glare Index Category: | D6       |
|                       |          |

Product Sheet

Rev 31/07/2024

Levante 2.0 Wall

Size: medium Color Temperature: 3000 K Type of optics: W-W Wall washer 06LN3E8809C2CHL

Colour: Sablé 100 Noir

### **Optical System**

Source: LED L12

Color Temperature: 3000 K

Color Rendering Index (CRI): ≥ 80

Chromatic consistency (SDCM): ≤ 3

Type of optics: W-W Wall washer

Optical group life: >100.000h @ Ta 25°C L90B10

Photobiological safety class: EXEMPT GROUP

ULOR: 0%

**DLOR: 100%** 

Light intensity category: G\*6

BUG rating: B4-U0-G1

## **Normative References**

EN60598-1 / EN60598-2-5 / EN62471 / EN61547

#### Installation and maintenance

Installation: wall, ceiling, ground, pole side

Tilt: (wall, ground) with adjustable joint can be tilted from -90° to +90° and rotated from -15° to +15°; the pointing and locking system is continuously adjustable; (pole side) with adjustable joint can be tilted from -70° to +90° and rotated by 0° / 180°; the pointing and locking system is continuously adjustable.

Ø power cable: 10 ÷ 14 mm

Cable Gland: PG16

Power supply compartment: independent from the optical group

| Flow adjustment | Standard |  |
|-----------------|----------|--|
| DALI control    | X        |  |

#### **Materials**

Body: die-cast aluminium alloy UNI EN AB 47100 (copper content < 1%)

Screen: tempered flat glass 4 mm

Lenses: high-transparency PMMA

Seals: anti-age silicone

Screws: stainless steel AISI 304

Finish: phospho-chromatation treated and polyester powder-coated in 16 phases to increase weather resistance

#### Colors

Sablé 100 Noir Code: **06LN3E8809C2CHL** 



**Product Sheet** 

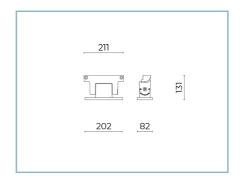
Rev 31/07/2024

Levante 2.0 Wall

Size: medium Color Temperature: 3000 K Type of optics: W-W Wall washer 06LN3E8809C2CHL

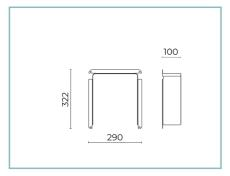
Colour: Sablé 100 Noir

## Complements




06LN901C0

B225 Adjustable joint. Colour: Sablé 100 Noir.



06LN913B0

B241 Lightshade visor kit. Levante 2.0 medium. Colour: black RAL9005.



06LN900C0

B224 Fixed bracket Colour: Sablé 100 Noir.

#### NOTES

### \*Performance data

The values indicated in this data sheet are nominal values with a tolerance of +/-7%.

Source flux and source efficiency data refer to the LED module without optics; in case you are interested in the performance of the LED module complete with optical system, you must multiply the data reported by the factor 0.9.

## General Data

The characteristics of the product listed may be subject to change and must be confirmed when ordering. In order to promote constant updating of its products, Cariboni Group reserves the right to make changes without prior notice.

