Sigma Flood Size: medium Color Temperature: 3000 K Type of optics: W-W Wall washer



General Features

Description: LED floodlight Insulation class: class II (class I on request)

Rated voltage: 220-240 V 50/60 Hz

Protection Grade: IP66

Impact protection: IK09

Power Factor: > 0.90

Ambient temperature Ta: -30°C +50°C

Weight: 9,1 kg

Max exposed surface: 0,13 m²

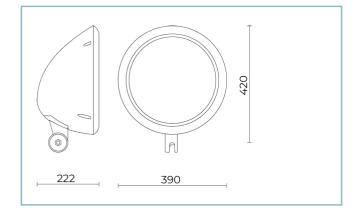
Lateral exposed surface: 0,075 m²


Common mode surge protection: 10 kV

Overvoltage protection differential mode: 6 kV

Driver: included

Marks and Certifications: ENEC/CE





Performance Data*

LED Current:	525 mA
Source flux:	6890 lm
Source power:	48 W
Source efficiency:	144 lm/W
Device flux:	5045 lm
Device power:	53 W
Appliance efficiency:	95 lm/W
Glare Index Category:	D6



Sigma Flood Size: medium Color Temperature: 3000 K Type of optics: W-W Wall washer

Optical System	
Source: LED L8	
Color Temperature: 3000 K	_
Color Rendering Index (CRI): ≥ 80	_
Chromatic consistency (SDCM): ≤ 3	_
Type of optics: W-W Wall washer	_
Optical group life: >100.000h @Ta25°C L80B10	_
Photobiological safety class: EXEMPT GROUP	_
ULOR: 0%	_
DLOR: 100%	_
Light intensity category: G*6	_
Normative References	
EN60598-1 / EN60598-2-3 / EN62471 / EN61547	
Installation and maintenance	
Installation: wall / ceiling / ground / side pole / arm	
Pole diameter: () 60 - 76 - 102 mm	_

Pole diameter: Ø 60 - 76 - 102 mm

Tilt: -90° +35°, continously-adjustable pointing and locking system.

Fixing: fixing base made of die-cast aluminium alloy UNI EN AB 47100 (copper content < 1%), wich can be rotated ± 30°

Wiring: pre-wired product

Ø power cable: 10 ÷ 14 mm

Cable Gland: PG16

Power supply compartment: independent from the optical group

Flow adjustment	Standard
DALI control	Х

Materials

Body: die-cast aluminium alloy UNI EN AB 47100 (copper content < 1%)

Screen: tempered flat glass

Lenses: high-transparency PMMA

Fixing system: die-cast aluminium alloy UNI EN AB 47100 (copper content < 1%)

Seals: expanded anti-age silicone foam

Screws: stainless steel AISI 304

Wiring plate: zinc-plated steel

Finish: phospho-chromatation treated and polyester powder-coated in 16 phases to increase weather resistance

Colors

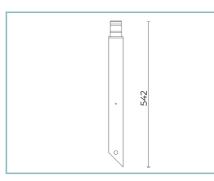
Sablé 100 Noir

Code: 06SG4D259C2CHL



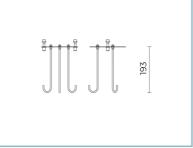
Sigma Flood Size: medium Color Temperature: 3000 K Type of optics: W-W Wall washer

Complements



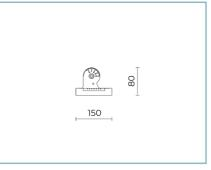
06LT908C0

B117 Picket for ground installation LIT/SIGMA 1xØ60x542. Colour: Sablè 100 Noir.



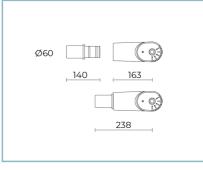
06LT909J0

B118 Anchor for concrete L=200 mm.



06SG903C0

B127 Adjustable joint which can be rotated ±30° and tilted -90° + 35°. Colour: Sablè 100 Noir.



06SG904C0

B128 Adjustable joint for ring and arm Ø 60mm and for picket. Colour: Sablè 100 Noir.

06KS909C0

B89 Connector 4 way IP68

113 27

NOTES

*Performance data

The values indicated in this data sheet are nominal values with a tolerance of +/-7%. Source flux and source efficiency data refer to the LED module without optics; in case you are interested in the performance of the LED module complete with optical system, you must multiply the data reported by the factor 0.9.

General Data

The characteristics of the product listed may be subject to change and must be confirmed when ordering. In order to promote constant updating of its products, Cariboni Group reserves the right to make changes without prior notice.

